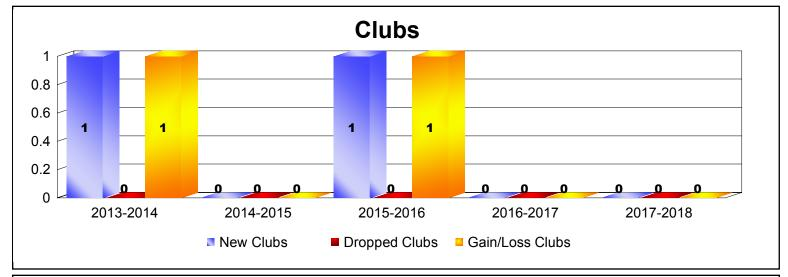
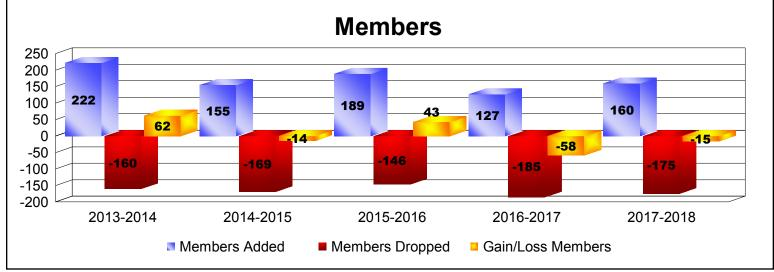
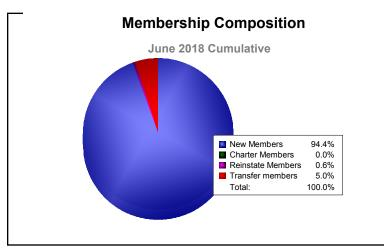
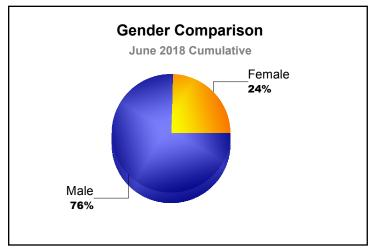
District 5M 1 As of June 2018 Cumulative

Year	New Clubs	Dropped Clubs	Gain/ Loss Clubs	New Members	Charter Members	Reinstate Members	Transfer Members	Total Member Added	Total Members Dropped	Gain/ Loss Members
2013-2014	1	0	1	181	30	2	9	222	-160	62
2014-2015	0	0	0	146	0	5	4	155	-169	-14
2015-2016	1	0	1	154	27	1	7	189	-146	43
2016-2017	0	0	0	121	1	2	3	127	-185	-58
2017-2018	0	0	0	151	0	1	8	160	-175	-15
Average	0	0	0	151	12	2	6	171	-167	4









MBR0065 Page 1 of 1 8/27/2018 9:20:56AM